Select your language

- German
- English
- Spanish
- French
- Dutch
- Italian
- Polish
- Czech
- Russian
- Norw egian Bokmål

Worldwide English



DILMT25(RDC24) - Contactor, 3 pole, 380 V 400 V: 11 kW, 24 V DC, DC operation, Screw terminals



190981 DILMT25(RDC24)

Overview Specifications Resources



- Delivery program
- Technical data
- Design verification as per IEC/EN 61439
- Technical data ETIM 7.0
- Approvals
- Dimensions

190981 DILMT25(RDC24)

Contactor, 3 pole, 380 V 400 V: 11 kW, 24 V DC, DC operation, Screw terminals BL-Nummer (Norway) 4100419

Contactor, Application: Contactors for Motors, Contactors up to 95 A, 3 pole, Utilization category: AC-1: Non-inductive or slightly inductive loads, resistance furnaces, NAC-3: Normal AC induction motors: starting, switch off during running, AC-4: Normal AC induction motors: starting, plugging, reversing, inching, Connection technique: Screw terminals, Notes: Also suitable for motors with efficiency class IE3., Number of poles: 3 pole, Rated operational current AC-3 380 V 400 V: Ie= 25 A, Rated operational current AC-1 Conventional free air thermal current, 3 pole, 50 - 60 Hz Open at 40 °C: Ith =Ie= 35 A, Max. rating for three-phase motors, 50 - 60 Hz AC-3 220 V 230 V: P= 7.5 kW, 380 V 400 V: P= 11 kW, Can be combined with auxiliary contact: DILT-XHI01(10), Voltage AC/DC: DC operation

Delivery program

Product range

Contactors

Application

Contactors for Motors

Subrange

Contactors up to 95 A, 3 pole

Utilization category

AC-1: Non-inductive or slightly inductive loads, resistance furnaces

AC-3/AC-3e: Normal AC induction motors: Starting, switching off while running

AC-4: Normal AC induction motors: starting, plugging, reversing, inching

Note

Also suitable for motors with efficiency class IE3.

Connection technique

Screw terminals

Number of poles

3 pole

Rated operational current

AC-3Notes

Also tested according to AC-3e.

AC-3380 V 400 V [L]

25 A

AC-1Conventional free air thermal current, 3 pole, 50 - 60 HzOpenat 40 °C [Ith = Ie]

35 A

Max. rating for three-phase motors, 50 - 60 Hz

AC-3220 V 230 V [P]

7.5 kW

AC-3380 V 400 V [P]

11 kW

Contact sequence

A1 | 1 | 3 | 5 | A2 | 2 | 4 | 6

Instructions

Integrated varistor suppressor circuit.

Can be combined with auxiliary contact

DILT-XHI01(10)

Actuating voltage

24 V DC

Voltage AC/DC

DC operation

Connection to SmartWire-DT

no

Frame size

2

Technical data

General

Standards

IEC/EN 60947, GB14048, EN60335-1

Lifespan, mechanicalDC operated [Operations]

10 x 10⁶

AC-3 [Operations]

 1×10^{6}

AC-4 [Operations]

 0.1×10^{6}

Operating frequency, mechanicalDC operated [Operations/h]

Operal

Climatic proofing

Damp heat, constant, to IEC 60068-2-78

Damp heat, cyclic, to IEC 60068-2-30

Ambient temperatureOpen

-25 - +55 °C

Ambient temperatureStorage

- 40 - 80 °C

Mounting position



Degree of Protection

IP20

WeightDC operated

0.36 kg

Screw connector terminalsTerminal capacity main cableSolid

1 x (1 - 10)

2 x (1 - 6) mm²

Screw connector terminals Terminal capacity main cableStranded

1 x (1 - 4)

2 x (1 - 4) mm²

Screw connector terminals Terminal capacity main cable Stripping length

14 mm

Screw connector terminals Terminal capacity main cable Terminal screw M5

IVb

Screw connector terminals Terminal capacity main cable Tightening torque

2

4 (solid) Nm

Screw connector terminalsTerminal capacity main cableToolPozidriv screwdriver

Screw connector terminalsTerminal capacity control circuit cablesSolid

1 x (0.75 - 2.5)

2 x (0.75 - 2.5) mm²

Screw connector terminalsTerminal capacity control circuit cablesTerminal screw

Screw connector terminals Terminal capacity control circuit cables Tightening torque

0.8 Nm

Screw connector terminals Terminal capacity control circuit cables ToolPozidriv screw driver

2 Size

Main conducting paths

Rated impulse withstand voltage [U_{mp}]

6000 V AC

Overvoltage category/pollution degree

111/3

Rated insulation voltage [U]

690 V AC

Rated operational voltage [Ue]

660 V AC

Breaking capacity 380 V 400 V

200 A

AC

AC-1Rated operational currentConventional free air thermal current, 3 pole, 50 - 60 HzOpenat 40 °C [I_{th} =I_e]

35 A

AC-3Rated operational currentOpen, 3-pole: 50 - 60 HzNotes

Also tested according to AC-3e.

AC-3Rated operational currentOpen, 3-pole: 50 - 60 Hz220 V 230 V [Le]

25 A

AC-3Rated operational currentOpen, 3-pole: 50 - 60 Hz240 V [L]

25 A

AC-3Rated operational currentOpen, 3-pole: 50 - 60 Hz380 V 400 V [la]

25 A

AC-3Motor rating [P]220 V 230 V [P]

7.5 kW

AC-3Notor rating [P]380 V 400 V [P]

11 kW

Magnet systems

 $\hbox{Changeover time at 100 \% $U_{\!S}$ (recommended value) W in contacts DC operated $Closing $delay $Closing $delay$ (recommended value) W in $Closing $delay$ (recommended value) W is $Closing $delay$ (recommended value) W in $Closing $delay$ (recommended value) W in $Closing $delay$ (recommended value) W is $Closing $delay$ (recommended value) W in $Closing $delay$ (recommended value) W is $Closing $delay$ (recommended value) W in $Closing $delay$ (recommended value) W is $Closing $delay$ (recommended value) W in $Closing $delay$ (recommended value) W is $Closing W in $Closing $delay$ (recommended value) W is $Closing $delay$ (recommended value) W in $Closing $delay$ (recommended value) W is $Closing $delay$ (recommended value) W in $Closing $delay$ (recommended value) W is $Closing $delay$ (recommended value) W in $Closing $delay$ (recommended value) W is $Closing $delay$ (recommended value) W in $Closing $delay$ (recommended value) W is $Closing $delay$ (recommended value) W in $Closing $delay$ (recommended value) W is $Closing $delay$ (recommended value) W in $Closing $delay$ (recommended value) W in $Closing $delay$ (recommended value) W is $Closing $delay$ (recommended value) W in $Closing $delay$ (recommended value) W is $Closing $delay$ (recommended value) W in $Closing $delay$ (recommended value) W is $Closing $delay$ (recommended valu$

74 ms

Changeover time at 100 % U_S (recommended value) Main contacts DC operated Opening delay

18 - 25 ms

Design verification as per IEC/EN 61439

Operating ambient temperature min.

-25 °C

Operating ambient temperature max.

+55 °C

Technical data ETIM 7.0

Low-voltage industrial components (EG000017) / Power contactor, AC switching (E0000066)

Bectric engineering, automation, process control engineering / Low-voltage switch technology / Contactor (LV) /

Power contactor, AC switching (ecl@ss10.0.1-27-37-10-03 [AAB718015])

Rated control supply voltage Us at AC 50HZ

0-0V

Rated control supply voltage Us at AC 60HZ

0-0V

Rated control supply voltage Us at DC

24 - 24 V

Voltage type for actuating

DC

Rated operation current le at AC-1, 400 $\rm V$

35 A

Rated operation current le at AC-3, 400 V

25 A

Rated operation power at AC-3, 400 V

11 kW

Rated operation current le at AC-4, 400 V

0 A

Rated operation power at AC-4, 400 V

0 kW

Rated operation power NEWA

0 kW

Modular version

No

Number of auxiliary contacts as normally open contact

0

Number of auxiliary contacts as normally closed contact

0

Type of electrical connection of main circuit

Screw connection

Number of normally closed contacts as main contact

0


Number of main contacts as normally open contact

3

Approvals

Specially designed for North America No

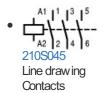
Dimensions



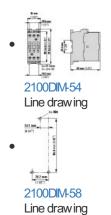
Product photo



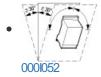
Wiring diagram



Dimensions single product



3D drawing



Line drawing Mounting position, contactor

2100DRW-435 Line drawing

Declaration of Conformity

EU

• Eaton-AC Contactors; Control Relay; Auxiliary Contact (DA-DC-00003681) Asset (PDF)

Instruction Leaflet

• Contactor relays and contactors up to 32 A (IL034050ZU) Internal packing pressure for contactors up to 32 A (PDF, 06/2018, multilingual)

CAD data

edz files

• DA-CE-ETN.DILMT25(RDC24) File (Web)

Download-Center

• Download-Center (this item) Eaton EVEA Download-Center - download data for this item

 Download-Center Eaton EVEA Download-Center

Generate data sheet in PDF format

X

Generate data sheet in Excel format

 \Box Write a comment

Imprint Privacy Policy Legal Disclaimer Terms and Conditions

© 2021 by Eaton Industries GmbH